
SUNPOWER | performance






Making the conventional, exceptional



Engineered for Performance

- Smaller cells stay cooler when shaded, extending panel life³
- Proprietary encapsulant minimizes degradation from environmental exposure
- Conductive adhesive defends against daily temperature swings
- Redundant cell connections create flexible paths for continuous electricity flow



PERFORMANCE 5 UPP BF

POWER RANGE: 545 – 520 W

The SunPower Performance 5 UPP BF panel is engineered to meet the unique needs of solar power plants. Bifacial power generation and G12 (210mm) cell technology combine to maximise power density, while its framed glass/glass construction offers greater durability for extended panel life.

Backed by an industry-leading warranty and an estimated 35-year useful life,¹ SunPower Performance panels wrap conventional front contact cells with 35 years of materials, engineering and manufacturing expertise to mitigate the reliability challenges of Conventional Panel design.

Durability that Translates to More Energy

Engineered to stand up to environmental stresses such as shading, daily temperature swings and high humidity, the SunPower Performance 5 UPP BF is a high power panel uniquely suited for power plant EPCs and developers looking to maximize energy production.

A Track Record of Innovation Leadership

SunPower Performance panels represent the most deployed shingled cell panel in the industry—innovation protected by a growing portfolio of patents worldwide.²





60+ Countries



A Better Product. A Better Warranty.

SunPower Performance 5 UPP BF panel is backed by the SunPower Performance UPP panel warranty providing 25-year product and power coverage.

- Year 1 Minimum Warranted Power Output
 98.0%
 Maximum Annual Degradation
 0.45%
- Maximum Annual Degradation
 0.45%
- Year 25 Warranted Power Output
 87.2%

PERFORMANCE 5 UPP BF POWER: 545 - 520 W - PRELIMINARY

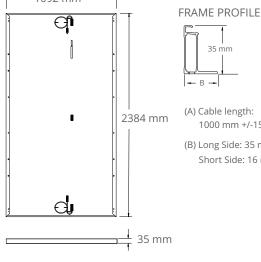
Electrical Data, Front STC Characteristics ⁴						
Model	SPR-P5-545-UPP	SPR-P5-540-UPP	SPR-P5-535-UPP	SPR-P5-530-UPP	SPR-P5-525-UPP	SPR-P5-520-UPP
Nominal Power (Pnom) ⁴	545 W	540 W	535 W	530 W	525 W	520 W
Power Tolerance	+3/0%	+3/0%	+3/0%	+3/0%	+3/0%	+3/0%
Efficiency	20.9%	20.7%	20.6%	20.4%	20.2%	20.0%
Rated Voltage (Vmpp)	39.5 V	39.2 V	38.9 V	38.6 V	38.3 V	38.0 V
Rated Current (Impp)	13.81 A	13.78 A	13.76 A	13.73 A	13.71 A	13.69 A
Open-Circuit Voltage (Voc) (+/-3%)	47.8 V	47.6 V	47.4 V	47.1 V	46.8 V	46.6 V
Short-Circuit Current (lsc) (+/-3%)	14.82 A	14.80 A	14.79 A	14.78 A	14.77 A	14.76 A
Maximum System Voltage	1500 V IEC					
Maximum Series Fuse	25 A					
Power Temp. Coef.	–0.34% / ° C					
Voltage Temp. Coef.	–0.28% / ° C					
Current Temp. Coef.	0.06% / ° C					

Bifacial Characteristics						
Bifaciality (φPmax)	70% +/-10%)				
PmaxBiF05	572 W	567 W	562 W	557 W	551 W	546 W
IscBiF05	15.56 A	15.54 A	15.53 A	15.52 A	15.51 A	15.50 A
PmaxBiF10	600 W	594 W	589 W	583 W	578 W	572 W
IscBiF10	16.30 A	16.28 A	16.27 A	16.26 A	16.25 A	16.24 A
PmaxBiF20	654 W	648 W	642 W	636 W	630 W	624 W
lscBiF20	17.78 A	17.76 A	17.75 A	17.74 A	17.72 A	17.71 A

Te	sts And Certifications (Pending)
Standard Tests ⁵	IEC 61215, IEC 61730 Rated to 1500 V
Quality Certs	ISO 9001:2008, ISO 14001:2004
EHS Compliance	OHSAS 18001:2007, Recycling Scheme
Ammonia Test	IEC 62716
Desert Test	MIL-STD-810G
Salt Spray Test	IEC 61701 (maximum severity)
LeTID Test ⁶	IEC 61215 (MQT 23.1 LeTID detection) draft standard
PID Test	IEC 62804
Available Listings ⁷	TUV

Operating Condition And Mechanical Data		
Temperature	-40°C to +85°C	
Impact Resistance	25 mm diameter hail at 23 m/s	
Solar Cells	Monocrystalline PERC	
Tempered Glass	High-transmission tempered anti-reflective	
Junction Box	IP-68, Renhe ZJRH 05-8 or Zerun Z4S or Stäubli Evo2, 3 bypass diodes	
Weight	32 kg	
Max. Load	Wind: 2400 Pa, 245 kg/m² front & back	
	Snow: 5400 Pa, 550 kg/m² front	
Frame	Class 2 silver anodized	

1092 mm



(A) Cable length: 1000 mm +/-15 mm

(B) Long Side: 35 mm Short Side: 16 mm

SUNPOWER

FROM MAXEON SOLAR TECHNOLOGIES

1 Performance panels expected useful life of 35 years. Source: "SunPower P-Series Technology Technical Review," Leidos Independent Engineer Report. 2016.

- 2 Based on shipments as of Q2-2020.
- 3 SunPower Performance Series Thermal Performance, Z.Campeau 2016. 4 Measured at Standard Test Conditions (STC): irradiance of 1000 W/m², AM
- 1.5, and cell temperature 25° C.
- 5 Class C fire rating per IEC 61730.

6 Fraunhofer CSP LID Sensitivity according to IEC 61215 (MQT 23.1 LeTID detection), 0.5% power loss at 700 hours.

7. Cert only covers front side performance.

Designed in the U.S.A. by SunPower Corporation Assembled in China

Specifications included in this datasheet are subject to change without notice.

© 2021 Maxeon Solar Technologies, Ltd. All Rights Reserved. View warranty, patent and trademark information at maxeon.com/legal.

539471 REV A / A4_EN Publication Date: May 2021

Please read the safety and installation instructions. Visit www.sunpower.maxeon.com/int/PVInstallGuideIEC

Paper version can be requested through techsupport.ROW@maxeon.com